
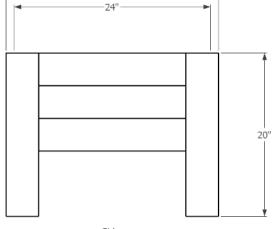
All boards 1"x4" (actual) except where noted.





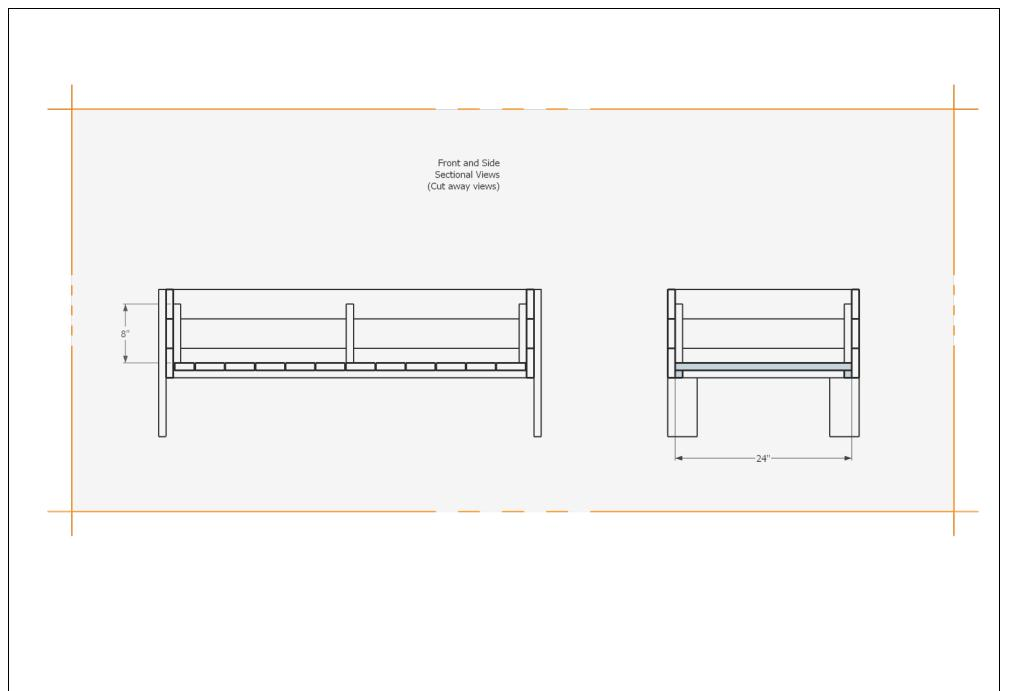
Front

Side

-26"

Elevated Planter Box Using 1"x4" Lumber Drawings Not to Scale



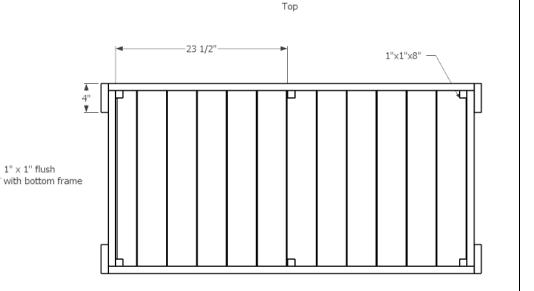


Elevated Planter Box Using 1"x4" Lumber Drawings Not to Scale



Bottom

-50"



Rip board to necessary 4" Board width & maintain1/8" spacing ends a

4" Boards with 1/8" space on ends and in between boards

Elevated Planter Box Using 1"x4" Lumber Drawings Not to Scale

24"

